
GALLERY® collection

America's Favorite Garage Doors®

Clopay®

3-LAYER CONSTRUCTION



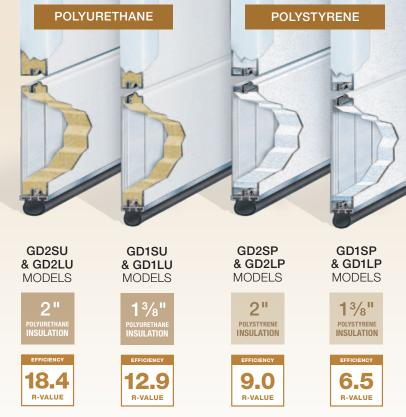
GALLERY collection

The Gallery® Collection three-layer construction provides exceptional strength, energy efficiency and dent resistance as well as a beautiful carriage house appearance. The 2" or 1-3/8" thickness of polyurethane or polystyrene insulation and thermal break makes these doors heat and cold resistant while the tongue-and-groove joint helps seal out wind, rain and snow. Available in short and long panels with multiple window options, the three-layer Gallery® Collection is virtually maintenance-free, so the first fabulous impression becomes a lasting impression.

3-LAYER CONSTRUCTION

2" or 1-3/8" thick sandwich construction consisting of exterior and interior steel skins filled with polyurethane or polystyrene insulation makes these doors strong, energy efficient and quiet.

- Hot-dipped galvanized steel interior and exterior skins with a baked-on primer and top coat help ensure a virtually maintenance-free door with long-lasting beauty.
- Nylon rollers are guiet and durable.
- Corrosion-resistant, aluminum bottom weatherseal retainer and vinyl astragal help seal out the elements.
- See your Clopay Dealer for WINDCODE® door availability.





COLORS



- Exterior steel on standard color doors has a natural woodgrain texture.
- Doors can be painted to match the home's exterior using a high-quality latex exterior paint.
 Do not use oil-based paint.

Due to the printing process, colors may vary.

ULTRA-GRAIN® PAINT OPTION



Ultra-Grain® Medium Finish



Ultra-Grain® Dark Finish



Ultra-Grain® Walnut Finish

- Painted steel surface simulates a real stained door without the need of staining and the ongoing maintenance of wood.
- Woodgrain runs horizontal on stiles and vertical on panels for an authentic, natural look.
- Available in Medium, Dark or Walnut finishes that complement Clopay Entry Doors, shutters and other exterior stained wood products.
- Exterior steel surface on an Ultra-Grain® painted door has a stucco texture to create a more natural woodgrain appearance.
- Window frames, grilles and inserts are color matched to coordinate with the Ultra-Grain® patterns. All window options are available.

SHORT PANEL WINDOW DESIGNS AND TOP SECTION OPTIONS

7'0"-8'0"

HEIGHTS

MODELS GD1SP, GD1SU,





19'2"-20'0"

Illustrations simplified for clarity



9'0"-10'0"



ARCH1 Plain		
ARCH1 with		
Vertical Grilles		
ARCH1 with Grilles		
4 D O L I O D L I		
ARCH2 Plain		
ARCH2 with		
Vertical Grilles		
ARCH2 with Grilles		
ADOLIO Diain		
ARCH3 Plain		
ARCH3 with		
ARCH3 with Vertical Grilles		
Vertical Grilles		
Vertical Grilles		
Vertical Grilles		
Vertical Grilles		
Vertical Grilles ARCH3 with Grilles	Design proper proper proper	
Vertical Grilles		
Vertical Grilles ARCH3 with Grilles		
Vertical Grilles ARCH3 with Grilles		
Vertical Grilles ARCH3 with Grilles		
Vertical Grilles ARCH3 with Grilles		
Vertical Grilles ARCH3 with Grilles Trenton® Short†		
Vertical Grilles ARCH3 with Grilles Trenton® Short†		
Vertical Grilles ARCH3 with Grilles Trenton® Short†		
ARCH3 with Grilles Trenton® Short† Trenton® Long†		
Vertical Grilles ARCH3 with Grilles Trenton® Short†		
ARCH3 with Grilles Trenton® Short† Trenton® Long†		
ARCH3 with Grilles Trenton® Short† Trenton® Long†		
ARCH3 with Grilles Trenton® Short† Trenton® Long†		
Vertical Grilles ARCH3 with Grilles Trenton® Short† Trenton® Long† Clayton™ Short†		
ARCH3 with Grilles Trenton® Short† Trenton® Long†		
Vertical Grilles ARCH3 with Grilles Trenton® Short† Trenton® Long† Clayton™ Short†		
Vertical Grilles ARCH3 with Grilles Trenton® Short† Trenton® Long† Clayton™ Short†		
Vertical Grilles ARCH3 with Grilles Trenton® Short† Trenton® Long† Clayton™ Short†		
Vertical Grilles ARCH3 with Grilles Trenton® Short† Trenton® Long† Clayton™ Short†		
Vertical Grilles ARCH3 with Grilles Trenton® Short† Trenton® Long† Clayton™ Short†		
Vertical Grilles ARCH3 with Grilles Trenton® Short† Trenton® Long† Clayton™ Short†		

Note: Due to stile width restrictions, some odd size door widths may allow only for the installation of a single handle. See your Clopay Dealer for details.

[†]Complements Clopay Entry Door glass.

LONG PANEL WINDOW DESIGNS AND TOP SECTION OPTIONS

7'0"-8'0'

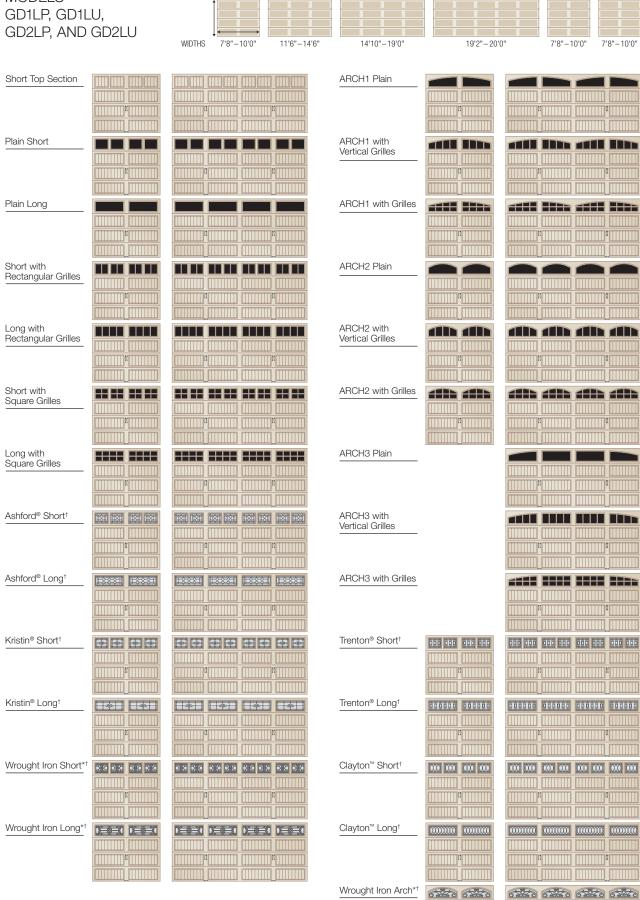
HEIGHTS

Illustrations simplified for clarity

10'6"-12'0'

9'0"-10'0"

MODELS



^{*}Acrvlic

Note: Due to stile width restrictions, some odd size door widths may allow only for the installation of a single handle. See your Clopay Dealer for details.

[†]Complements Clopay Entry Door glass.

Windows

GLASS



Plain Short



ARCH1 Plain



ARCH1 with Grilles



ARCH1 with Vertical Grilles





ARCH2 Plain





ARCH2 with Vertical Grilles



Short with Square Grilles





Long with Square Grilles



Long with Rectangular Grilles



Ashford® Short*



Kristin® Short



Trenton® Short*



Clavton™ Short'



*Complements Clopay Entry Door glass.

Ashford® Lona*



Kristin® Long*



Trenton® Long*



Clavton™ Long*

ACRYLIC









Wrought Iron Long'



Long and short windows may be used in any Gallery® 3-layer model. Double strength glass is standard. Optional obscure, 3/4" insulated and 3/4" insulated obscure glass are available on all Gallery® 3-layer models, Wrought Iron and decorative grilles.

A FOCUS ON

Clopay is committed to designing, manufacturing

beauty, safety and value of your home while minimizing

and distributing garage doors that enhance the

The Gallery® Collection three-layer construction helps conserve natural resources by providing a durable, reliable, low-maintenance,

energy efficient door. Long-lasting steel doors and hardware are impervious to moisture and will not rot, warp or crack, and the steel used in Clopay's doors is made from over 75% recycled content. All Clopay doors are made in the U.S., minimizing shipping,

Decorative Hardware



Note: Decorative hardware ontions vary based on door widths. Standard hardware is not provided if a lock is chosen. See your Clopay Dealer for details.

Warranties





the impact on the environment.

For more details on Clopay's green practices visit clopaydoor.com/cgreen.aspx

damage and handling.



OPTIONAL







Colonial Lift

Handles1



Colonial Step Plate[†]







Handles

Gate Latch

Operable L-Keylocks

Operable

T-Keylock

Escutcheon Plates

*Door may not open properly if installed near the top depending on opening dimensions and lift type. See your Clopay Dealer for more details

Additional Features



Large authentic arch window designs. Ultra-Grain® window frames, grilles and inserts are color coordinated to Medium, Dark and Walnut finishes.



Energy-efficient thermal break. Polyurethane model shown.



MADE IN USA

For more detailed product specification information or availability of our Gallery® Collection Garage Doors, please contact your Clopay Dealer. To locate a dealer to help you select the right door for your home, just go to www.clopaydoor.com/dealer or call 1-800-2CLOPAY (225-6729).

Follow us on 📳 🕒 🔞 🖪







